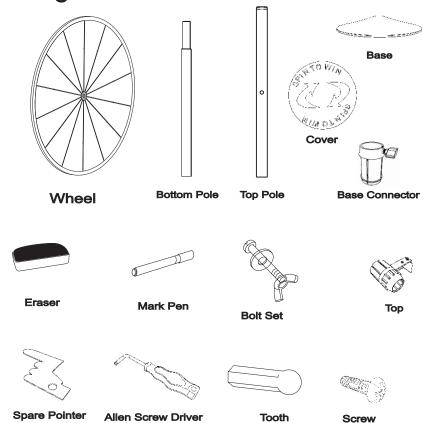
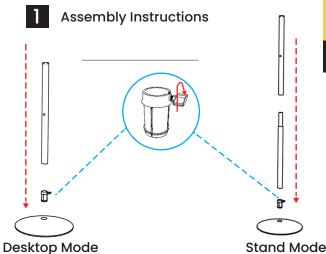
Prize Wheel User Manual

Safety Instructions

- 1. Children should be accompanied by an adult when using this product.
- 2. If not used, keep the hardware parts out of reach of children to avoid risk of choking.
- 3. Use the product on a solid and level ground.
- 4. Ensure the connecting parts are well fastened before using the product.
- 5. Keep the product away from fire and heating sources. Store it in dry and well ventilated place.
- 6. Using the product for its unintended purpose might result in bodily injury.

Package Contents



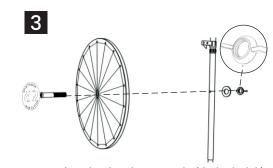


特盘旋转时 请勿触碰

DDC 1300 550 168

www.bigbanner.com.au

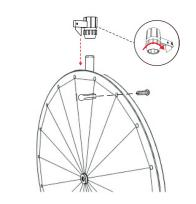
Install the top pole, bottom
pole(optional)and base
connector on the base.
After that, fasten the side
knob of the base connector
to secure the installation.



WARNING

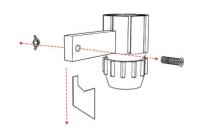
Edge of spinning wheel may cause injury

Connect the wheel to the top rod with the bolt kit and note the order of different bolts.



Screw the provided wheel bolts kit to the wheel. Install the top on the pole. Rotate and fasten it.

Changing Pointer



Loosen the screw and wing nut on the top and then you can take out the pointer and replace it.